





AVR cabinet next to an Aux cabinet

\*Actual unit may differ from shown depending on model and options fitted

# **AVR3AExxx-09 RANGE**

# THREE PHASE STATIC AUTOMATIC VOLTAGE REGULATOR

# **FEATURES**

Designed for regions with voltage supply instability. Designed for remote operation where a high degree of reliability is essential.

Fully electronic with no moving parts for:

- High reliability
- Speed of operation
- Immunity to dust and other environmental conditions

#### **SUITABLE FOR**

- Satellite operators
- Infrastructure telecom companies
- Embassies worldwide for reliable electrification of their posts
- Medical systems for digital imaging, scanning and x-ray equipment
- Mobile phone operators
- Offices and factories
- Grid utility companies for voltage regulation to their sub-stations
- Wind Farms
- United Nations divisions including WHO, UNICEF and WFP



#### **SPEACIAL FEATURES**

- Wide input voltage range ±25%.
- High output protection accuracy ±3%
- High overload capability with up to 150% for 4 minutes
- Very low losses and minimal heat dissipation due to an efficiency of over 98% at full load
- Enclosure made of galvanised steel construction with high anticorrosion paint finish
- Warranty of 2 years. Sollatek provides full backup support on all its products, with local support in over twenty countries worldwide

#### **EQUIPPED WITH**

- Automatic Voltage Switcher with HVD and LVD
- Input circuit breaker
- Output circuit breaker

- Class II Surge protection
- Digital display: input and output voltage, output current
- Internal automatic bypass
- Manual bypass transferring the load to the utility grid

#### **OPTIONAL EXTRAS** (ordered separately)

- Volt free contact alarms:
  - High Temp Alarm
  - Internal Bypass Status
  - internal bypass status
  - I/P Circuit Breaker Status
  - LVD Alarm
- HVD Alarm

Over-Temp Alarm

• External Bypass Status

• O/P Circuit Breaker Status

- TVDAI
- General Fault
- Modem for remote monitoring
- High-level lightning protection (Class I)
- Anti-condensation heaters

#### **TECHNICAL SPECIFICATION**

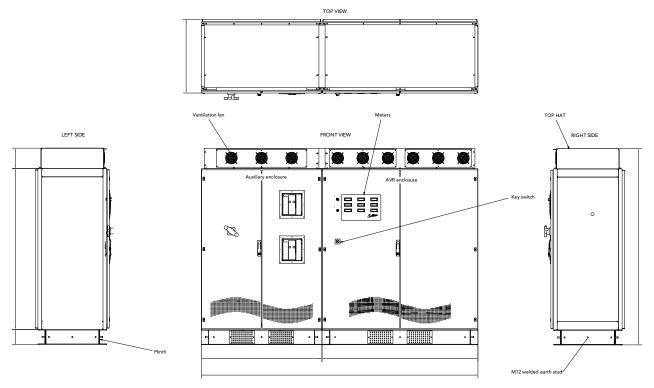
INPUT					
Input Voltage	220/380 V ±25%				
Maximum Input Current	See model table below				
Frequency Range	45 Hz to 75 Hz				
Additional Voltage THD	<0.2% at input (tested at 100% linear load) (No PWM methods used)				
Maximum Input THD	Can withstand >10% THD from the supply				
OUTPUT					
Output Accuracy	220/380 V ± 3%				
Maximum Output Current	See model table below				
Maximum Output Power	See model table below				
Speed of Correction	750 V/s				
As the AVR powers up, the Load will receive raw mains (i.e. AVR in bypass mode) for a period of 3 seconds while the AVR initial es. If this is not desired, the AVS option (see below) can be used to delay the start-up until the AVR is initialised.					
Additional Voltage THD	<0.25% at output (tested at 100% linear load)(No PWM methods used)				
Crest Factor	>1:3 permissible on load current (tested at 100% load)				
Synchronisation	Output synchronised to input				
Permissible Overload	1000% for 100 ms ; 150% for 4 mins ; 110% for 10 mins				
Load Types	Designed to run lighting, motors, battery chargers, communications equipment, office equipment, SMPS, air- conditioners, compressors, industrial machines, medical equipment and others. Suitable for all domestic, commercial and industrial sites.				
GENERAL					
Technology	All solid state (static) switching				
Efficiency	>98% (at 100% linear load)				
Heat Dissipation	See model table below				
Control	Microcontroller based control system provides self-checks, system integrity monitoring and diagnostic indicators				
Control Protection	Internal surge arrestors and filters in control circuit protect against disturbances. Filtering algorithms and faulty tolerant software protect against disturbances and false measurements.				
Power Connections	Supply phases, neutral and earth. Load phases, neutral and earth				
Automatic Voltage Switcher	Automatic Voltage Switcher (AVS) provides over and under-voltage protection and a reconnect delay (configurable). Protects the load from an extreme supply voltage where the AVR might not be able to stabilise the output voltage to its operating range.				
Input circuit breaker	Input circuit breaker to protect the AVR against overload and short circuits.				
Output circuit breaker	Output circuit breaker to protect against overload and short circuit.				
Surge Protection	Heavy duty input and output surge arrestors to protect against extreme surges and lightning on the supply. Dual mode. 2880 Joules total. Class II, 8/20us, 80kA.				



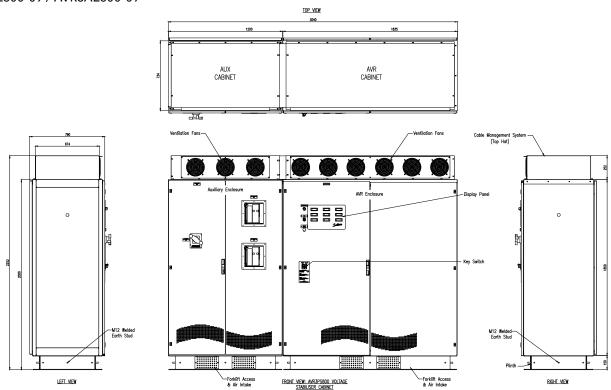
Digital Meters	Accurate measurement of the AC RMS currents in three-phase systems Accuracy: 0.5% + 1 digit				
Internal Bypass	If the AVR enters into bypass mode for whatever reason, the input voltage will be supplied to the load without stabilisation. Before returning to normal operation (stabilising the voltage), the AVR will monitor the voltage for 3 minutes to ensure the cause has subsided.				
Manual By-Pass	By-pass to run load direct from utility power				
Ambient Temperature	-10°C to +55°C				
Relative Humidity	>95%, non-condensing				
Environmental Protection	IP21				
Acoustic Noise	<45 dB (A), <65 dB with fans on				
Expected Service Life	>25 years				
Standards	Manufactured to comply with: ISO9001:2015, CE, EN 55022:2010, EN 61000-4-2:2009, EN 61000-4-3:2006, EN 61000-4-4:2012, EN 61000-4-5:2014, EN 61000-4-6:2014, EN 61000-4-11:2004.				
Dimensions (W x D X H)	See model table below				
Weight	See model table below				
OPTIONS					
GSM Modem	To allow remote monitoring (activation required)				
DSP	Extra level of spike protection				
Volt free Contact Alarms	A general alarm interface using volt free contacts are available for connection to customer site monitoring equipment (SCADA)				
Anti-Condensation Heaters	Recommended when the AVR is to be installed in potential condensing environments where the AVR will be off for periods of time				

# **GENERAL ARRANGEMENT DIAGRAM**

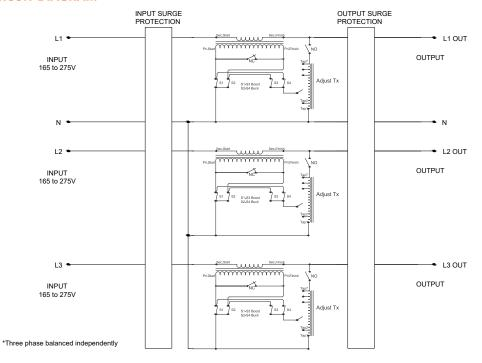
# AVR3AE150-09 / AVR3AE250-09 / AVR3AE300-09 / AVR3AE400-09







#### **AVR CIRCUIT DIAGRAM**



# **MODEL TABLE**

AVR Description	Max Input Current/ Phase (A)	Max Output Current/ Phase (A)	Output Power @ 230V (kVA)	Heat Dissipation (kW)	AVR Dimension WxHxD (cm)	AVR Weight (kg)	AUX Dimension WxHxD (cm)	AUX Weight (kg)
AVR3AE150-09	187.5	150	103.5	2.0	155 x 195 x 74	760	120 x 195 x 74	390
AVR3AE250-09	312.5	250	172.5	3.3	155 x 195 x 74	920	120 x 195 x 74	390
AVR3AE300-09	375.0	300	207.0	4.0	155 x 195 x 74	1250	120 x 195 x 74	390
AVR3AE400-09	500.0	400	276.0	5.3	160 x 200 x 79	1400	120 x 200 x 79	400
AVR3AE600-09	750.0	600	414.0	7.9	184 x 225 x 79	1800	120 x 225 x 79	450
AVR3AE800-09	1000.0	800	552.0	10.6	184 x 225 x 79	2000	120 x 225 x 79	470

#### **SOLLATEK (UK) LIMITED**

Sollatek House, Waterside Drive, Langley, Slough SL3 6EZ, United Kingdom

Tel: +44 (1753) 214 500 Email: sales@sollatek.com Web: www.sollatek.com

ISO9001: 2015 accredited company All weights and dimensions are approximate. Specifications are subject to change without prior notice. @Sollatek (UK) Limited 2022. All Rights Reserved. SOLLATEK and the SOLLATEK device are the trade marks of the Sollatek group of companies.

